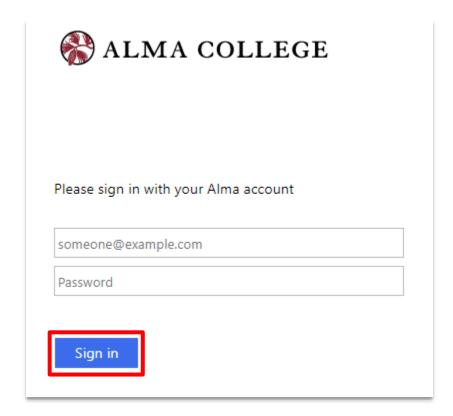
Domestic and International Payments Step-by-Step Instructions

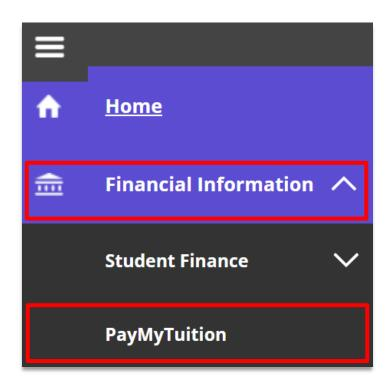
Portal Login:

Log into the <u>Inside Alma portal</u> and access your <u>My Self-Service Account</u>:



Navigate to PayMyTuition:

Once you have accessed your My Self-Service Account, proceed to the **Financial Information** section within the sidebar panel and select the "**PayMyTuition**" tab:



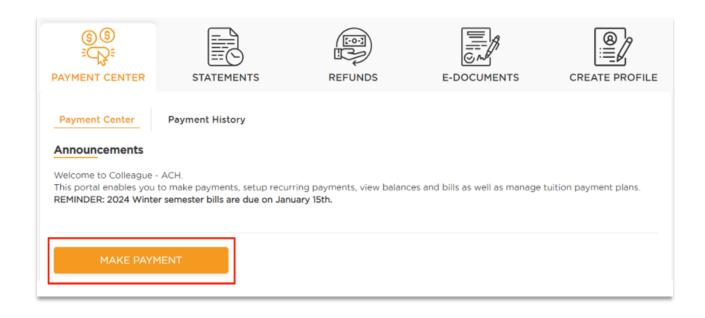
Redirect to the PayMyTuition portal:

Next, click on the "PayMyTuition" banner to be redirected to the PayMyTuition portal:



Make a Payment:

Select the "Make a Payment" button in the PayMyTuition portal to initiate your transaction and complete your payment steps:



Questions for the Alma College team?

Contact Alma College's Financial Services Office at financialservices@alma.edu or call 989-463-7144

Need Assistance? The PayMyTuition student support team is happy to help:

Call 1.855.663.6839 (toll-free) or through one of their <u>local country contact numbers</u>. You can also contact PayMyTuition Support at <u>support@paymytuition.com</u> or through their <u>support page</u>.

No matter what time zone you are in, you will have a dedicated customer support team available to you through live chat, email, and phone to answer any of your questions and help you make your payment.