## C. FIRST-TIME, FIRST-YEAR ADMISSION

## C1-C2: Applications

- **C1 First-time, first-year students:** Provide the number of degree-seeking, first-time, first-year students who applied, were admitted, and enrolled (full- or part-time) in **Fall 2022**.
  - · Include early decision, early action, and students who began studies during summer in this cohort.
  - Applicants should include only those students who fulfilled the requirements for consideration for admission (i.e., who completed actionable applications) and who have been notified of one of the following actions: admission, non-admission, placement on waiting list, or application withdrawn (by applicant or institution).

Since the total may include students who did not provide gender data, the detail need not sum to the total.

If your institution collects and reports non-binary gender data, please use the "Another Gender" category.

• Note that recent high school graduates and other students without prior postsecondary experience will still be considered "first-time students" for fall enrollment reporting purposes even if they enrolled in the summer prior to fall enrollment.

Total first-time, first-year men who applied	1621
Total first-time, first-year women who applied	1754
Total first-time, first-year of another gender who applied	0
Total first-time, first-year men who were admitted	944
Total first-time, first-year women who were admitted	1238
Total first-time, first-year of another gender who were admitted	0
Total full-time, first-time, first-year men who enrolled	185
Total part-time, first-time, first-year men who enrolled	n/a
Total full-time, first-time, first-year women who enrolled	148
Total part-time, first-time, first-year women who enrolled	n/a
	•
Total full-time, first-time, first-year of another gender who enrolled	0
Total part-time, first-time, first-year of another gender who enrolled	n/a
	•
Total first-time, first-year (degree-seeking) who applied	3375
Total first-time, first-year (degree-seeking) who were admitted	2182
Total first-time, first-year (degree-seeking) enrolled	333

#### C2 First-time, first-year wait-listed students

Students who met admission requirements but whose final admission was contingent on space availability

Do you have a policy of placing students on a waiting list?

Х	Yes	No
		х

. .

If yes, please answer the questions below for Fall 2022 admissions:

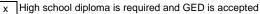
WAITING LIST	TOTAL
Number of qualified applicants offered a place on waiting list:	0
Number accepting a place on the waiting list:	0
Number of wait-listed students admitted:	0

Is your waiting list ranked?	Yes	No
If yes, do you release that information to students?		n/a
Do you release that information to school counselors?		n/a

#### **C3-C5: Admission Requirements**

#### C3 High school completion requirement

Check the appropriate box to identify your high school completion requirement for degree-seeking entering students:



High school diploma is required and GED is not accepted

High school diploma or equivalent is not required

#### C4 Does your institution require or recommend a general college-preparatory program for degreeseeking students?

Require x Recommend

Neither require nor recommend

**C5 Distribution of high school units required and/or recommended.** Specify the distribution of academic high school course units required and/or recommended of all or most degree-seeking students using Carnegie units (one unit equals one year of study or its equivalent). If you use a different system for calculating units, please convert.

	Required	Recommended
Total academic units	16	
English	4	
Mathematics	3	
Science	3	
Of these, units that must be		
Foreign language		2
Social studies	3	
History		
Academic electives		
Computer Science		
Visual/Performing Arts		
Other (specify)		

#### C6-C7: Basis for Selection

C6 Do you have an open admission policy, under which virtually all secondary school graduates or students with GED equivalency diplomas are admitted without regard to academic record, test scores, or other qualifications? If so, check which applies:

no Open admission policy as described above for all students

Open admission policy as described above for most students, but--

selective admission for out-of-state students

selective admission to some programs

other (explain):

# C7 Relative importance of each of the following academic and nonacademic factors in your first-time, first-year, degree-seeking general (not including programs with specific criteria) admissions decisions.


	Very Important	Important	Considered	Not Considered
Academic			•	
Rigor of secondary school record		Х		
Class rank				Х
Academic GPA	X			
Standardized test scores				Х
Application Essay	X			
Recommendation(s)			Х	
Nonacademic				
Interview			Х	
Extracurricular activities			Х	
Talent/ability				Х
Character/personal qualities			Х	
First generation				Х
Alumni/ae relation			Х	
Geographical residence				Х
State residency				Х
Religious affiliation/commitment				Х
Racial/ethnic status				Х
Volunteer work			Х	
Work experience			Х	
Level of applicant's interest				Х

Please provide additional information if the importance of any specific academic or nonacademic factors differ by academic pr

## C8: SAT and ACT Policies

Entrance exams

Does your institution make use of SAT, ACT, or SAT Subject Test scores in **admission** decisions for first-time, first-year, degree-seeking applicants?



	ADMISSION				
	Require	Require Recommend R		Consider if	Not
	-		-	Submitted	Considered
SAT or ACT			х		
ACT Only					
SAT Only					

C8A If yes, place check marks in the appropriate boxes below to reflect your institution's policies for use in admission for Fall 2023.

C8B Has been removed from the CDS.

C8C	Has	been	removed	from	the	CDS

C8D In addition, does your institution use applicants' test scores for academic advising?

х	Yes
	No

**C8E** Latest date by which SAT or ACT scores must be received for fall-term admission Latest date by which SAT Subject Test scores must be received for fall-term admission n/a n/a

**C8F** If necessary, use this space to clarify your test policies (e.g., if tests are recommended for some students, or if tests are not required of some students due to differences by academic program, student academic background, or if other examinations may be considered in lieu of the SAT

Students with a 2.75 high school GPA (or higher) fall into this category. They will be automatically considered for admission without the need to submit an ACT/SAT score or interview for admission. Students with a 2.5-2.75 high school GPA, or students with a GED fall into this category

C8G Please indicate which tests your institution uses for placement (e.g., state tests):

X	SAT
Х	АСТ
X	SAT Subject Tests
X	AP
	CLEP
X	Institutional Exam
	State Exam (specify):

#### C9-C12: First-time, first-year Profile

Provide information for ALL enrolled, degree-seeking, full-time and part-time, first-time, first-year students enrolled in Fall 2022, including students who began studies during summer, international students/nonresidents, and students admitted under special arrangements.

- C9 Percent and number of first-time, first-year students enrolled in Fall 2022 who submitted national standardized (SAT/ACT) test scores.
  - Include information for ALL enrolled, degree-seeking, first-time, first-year students who submitted test scores.
  - Do not include partial test scores (e.g., mathematics scores but not critical reading for a category of students) or combine other standardized test results (such as TOEFL) in this item.

- Do not convert SAT scores to ACT scores and vice versa.
- If a student submitted multiple sets of scores for a single test, report this information according to how you use the data. For example:
- If you consider the highest scores from either submission, use the highest combination of scores (e.g., verbal from one submission, math from the other).
- If you average the scores, use the average to report the scores.

	Percent	Number
Submitting SAT Scores	49%	163
Submitting ACT Scores	3%	11

For each assessment listed below, report the score that represents the 25th percentile (the score that 25 percent of the first-time, first-year population scored at or below) and the 75th percentile score (the score that 25 percent scored at or above).

Assessment	25th Percentile	50th Percentile	75th Percentile
SAT Composite	975	1090	1210
SAT Evidence-Based Reading and	480	540	600
SAT Math	485	540	600
ACT Composite	18	21	25
ACT Math	23	25	26
ACT English	21	25	28
ACT Writing	11	15	19
ACT Science	23	24	25
ACT Reading	21	23	30

## Percent of first-time, first-year students with scores in each range:

Score Range	SAT Evidence-	SAT Math
700-800	6.13%	1.84%
600-699	21.48%	28.83%
500-599	43.55%	40.48%
400-499	26.39%	26.40%
300-399	2.45%	2.45%
200-299	0.00%	0.00%
Totals should = 100%	100.00%	100.00%

Score Range	SAT Composite
1400-1600	3.08
1200-1399	23.92
1000-1199	43.55
800-999	27.6
600-799	1.85
400-599	0
Totals should = 100%	100.00%

Score Range	ACT Composite	ACT English	ACT Math	ACT Reading	ACT Science
30-36	9.09%	18.20%	9.09%	36.37%	9.09%
24-29	63.64%	36.40%	63.63%	9.09%	45.45%
18-23	27.27%	36.36%	27.28%	45.45%	45.46%
12-17	0.00%	9.04%	0.00%	9.09%	0.00%
6-11	0.00%	0.00%	0.00%	0.00%	0.00%
Below 6	0.00%	0.00%	0.00%	0.00%	0.00%
Totals should = 100%	100.00%	100.00%	100.00%	100.00%	100.00%

C10 Percent of all degree-seeking, first-time, first-year students who had high school class rank within each of the following ranges (report information for those students from whom you collected high school rank information)

Assessment	Percent	
Percent in top tenth of high school graduating class	20%	
Percent in top quarter of high school graduating class	22%	
Percent in top half of high school graduating class	83%	Top half +
Percent in bottom half of high school graduating class	17%	bottom half = 100%
Percent in bottom quarter of high school graduating class	3%	
Percent of total first-time, first-year students who submitted high school		
class rank:	51	

C11 Percentage of all enrolled, degree-seeking, first-time, first-year students who had high school gradepoint averages within each of the following ranges (using 4.0 scale). Report information only for those students from whom you collected high school GPA.

Score Range	Percent
Percent who had GPA of 4.0	24.02%
Percent who had GPA between 3.75 and 3.99	21.92%
Percent who had GPA between 3.50 and 3.74	18.01%
Percent who had GPA between 3.25 and 3.49	13.21%
Percent who had GPA between 3.00 and 3.24	10.51%
Percent who had GPA between 2.50 and 2.99	12.03%
Percent who had GPA between 2.0 and 2.49	0.30%
Percent who had GPA between 1.0 and 1.99	0.00%
Percent who had GPA below 1.0	0.00%
Totals should = 100%	100.00%

C12 Average high school GPA of all degree-seeking, first-time, first-year students who submitted GPA:

Percent of total first-time, first-year students who submitted high school GPA:

## C13-C20: Admission Policies

#### C13 Application Fee

If your institution has waived its application fee for the Fall 2024 admission cycle please select no.

3.56

99.1%

	Yes	No
Does your institution have an application fee?		Х
Amount of application fee:	0	
	Yes	No
Can it be waived for applicants with financial need?	х	

If you have an application fee and an on-line application option, please indicate policy for students who apply on-line:

x	Same fee Free Reduced			
	Can on-line application fee be waived for applicants with financial need?	Yes x	No	]
C14	Application closing date Does your institution have an application closing	Yes	No	1
	date?		X	
	Application closing date (fall) Priority Date			
C15	Are first-time, first-year students accepted for fall?	r terms other than the	Yes x	No
	• •	l	х	No
	fall?	l	х	No
C16	fall?         Notification to applicants of admission decisi         On a rolling basis beginning       1-Sep         By (date):	on sent (fill in one only)	х	No

x No set date Must reply by May 1st or within Other:		weeks if notified t	nereafter	
Deadline for housing deposit (MME Amount of housing deposit:	0 <u>1-May</u> 300	- - -		
Refundable if student does not enr	oll?			
X Yes, in full Yes, in part No				
C18 Deferred admission				
Does your institution allow students admission?	s to postpone enro	ollment after	Yes x	No
If yes, maximum period of postpon	ement:	1 yr		
C19 Early admission of high school s	tudents			

Does your institution allow high school students to enroll as full-time, first-time, first-year students one year or more before high school graduation?

Yes	No	
	х	

C20 Common Application: Question removed from CDS. (Initiated during 2006-2007 cycle)

#### C21-C22: Early Decision and Early Action Plans

#### C21 Early Decision

Does your institution offer an early decision plan (an admission plan that permits students to apply and be notified of an admission decision well in advance of the regular notification date and that asks students to commit to attending if accepted) for first-time, first-year applicants for fall enrollment?

If "yes," please complete the following: First or only early decision plan closing date First or only early decision plan notification date Other early decision plan closing date Other early decision plan notification date

## For the Fall 2022 entering class:


Number of early decision applications received by your institution Number of applicants admitted under early decision plan Please provide significant details about your early decision plan:

#### C22 Early action

Do you have a nonbinding early action plan whereby students are notified of an admission decision well in advance of the regular notification date but do not have to commit to attending your college?


If "yes," please complete the following: Early action closing date

Early action notification date



Yes

Is your early action plan a "restrictive" plan under which you limit students from applying to other early plans?



No

Yes No

